


THE ONE STOP SHOP FOR MEDIUM VOLTAGE COMPONENTS



RP600 Digital Protection Relay

Easy, effortless, and quick programming

Today's network components require maximum reliability, ease of use, and maintenance freedom. Mevoco's protection relay RP600 provides an answer to these requirements.

User-friendly

The relay functions are easily accessible and programmable with the help of a laptop or with the support of a menu oriented interface. The RP600 is not only easy to use, it is also designed specifically to easily integrate with Mevoco's next generation vacuum circuit breaker VA-2. On request, this relay is also available as a freestanding version to be integrated in medium voltage switchgear from any manufacturer brand.

Your advantages

- Ready to connect to a laptop (RS-232 connection)
- User interface with large display
- Easy and quick programming thanks to a menu oriented interface
- Wide range of protection functions and extended functionalities
- · Self-powered and self-steered curves metering
- Possibility of 8 different curves (protection functions)
- Equipped with 4 outgoing contact points and 2 free programmable outgoing points
- Extended fault registration by the use of an auxiliary supply

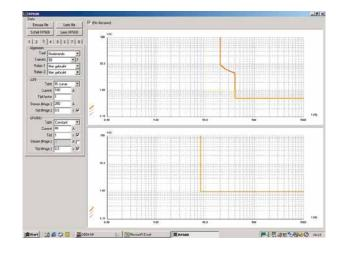
| SETTING RANGE | | | | | |
|---------------------|---------|---------|---------|-----------|-----------|
| In (A) | 50 | 150 | 200 | 400 | 600 |
| | | | | | |
| Phase Fault | | | | | |
| l> 0.5 to 2.1 x ln | 20-105 | 60-315 | 80-420 | 160-840 | 240-1260 |
| l>> 0.5 to 40 x In | 20-2000 | 60-6000 | 80-8000 | 160-16000 | 240-24000 |
| | | | | | |
| Earth Fault | | | | | |
| lo> 0.5 to 2.1 x ln | 10-40 | 30-120 | 40-160 | 80-320 | 120-480 |
| lo>> 0.5 to 40 x ln | 10-400 | 30-1200 | 40-1600 | 80-3200 | 120-4800 |

Currents are introduced as absolute values. The mentioned values are relative values (related to the ratio of the current transformer). Available current transformer ratios are: 1:50, 1:150, 1:200, 1:400 and 1:600.





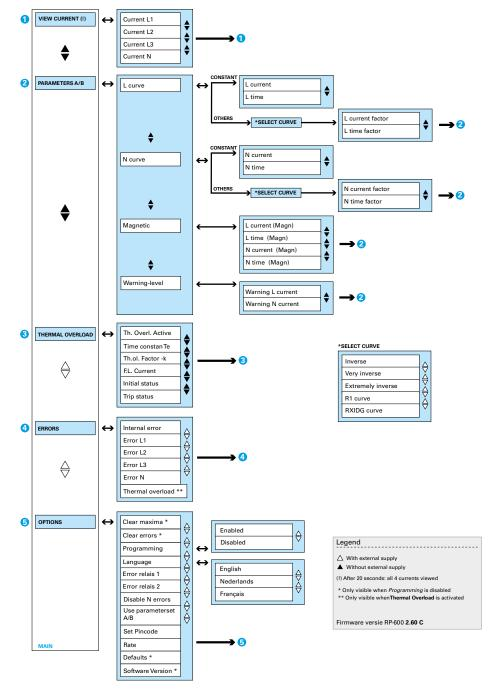




| CONNECTIONS | | | |
|-------------|----|----|--------------|
| | Α | В | |
| [Vac meas+] | 12 | 12 | R2 (com) |
| [Vac meas-] | 11 | 11 | R2 (N0) |
| N | 10 | 10 | R2 (NC) |
| L3 | 9 | 9 | R1 (com) |
| L2 | 8 | 8 | R1 (N0) |
| L1 | 7 | 7 | R1 (NC) |
| OUT- (0V) | 6 | 6 | ERR (com) |
| OUT+ (12V) | 5 | 5 | ERR (NO) |
| [110 Vdc-] | 4 | 4 | WARN (com) |
| [110 Vdc+] | 3 | 3 | WARN (NO) |
| 110/220 Vac | 2 | 2 | Sens N off + |
| 110/220 Vac | 1 | 1 | Sens N off - |



Menu Display RP600



| FUNCTION | MINIMUM VALUE | MAXIMUM VALUE | DEFAULT |
|--------------------------|--------------------|--------------------|-----------|
| Line curve | See user interface | See user interface | Constant |
| Line Current thermic | 0.40 A | 2.50 A | 1.00 A |
| Line Time thermic | 0.00 s | 99.98 / ∞ s | 1.00 s |
| Line L – factor | 0.40 A | 2.50 A | 1.00 A |
| Line K – factor | 0.10 | 1.00 | 1.00 |
| Neutral curve | See user interface | See user interface | Constant |
| Neutral Current thermic | 0.20 A | 2.50 A | 0.80 A |
| Neutral Time thermic | 0.00 s | 99.98 / ∞ s | 1.00 s |
| Neutral L – factor | 0.04 A | 0.80 A | 0.20 A |
| Neutral K – factor | 0.10 | 1.00 | 1.00 |
| Line Current magnetic | 0.40 A | 12.00 A | 4.00 A |
| Line Time magnetic | 0.00 s | 99.98 / ∞ s | 0.50 s |
| Neutral Current magnetic | 0.40 A | 7.50 / ∞ A | ∞ A |
| Neutral Time magnetic | 0.00 s | 99.98 / ∞ s | 0.5 s |
| Language | See user interface | See user interface | Dutch (*) |

(*) Available interface languages: Dutch, French, English, Spanish, Russian

Programming is easy

The use of a keyboard provides access to the different menus. The functions are registered under the keys 1 to 9, the cancellation key (X), the confirmation key (Ø) and some other functions are accessible through the arrow keys (2,4,6 and 8).

The relay can only be programmed with an auxiliary supply. By using the confirmation key in the selected menu, it is possible:

- to wipe the fault currents in the memory (with confirmation).
- to define the standard values (with confirmation).
- to activate the programming (with confirmation).

Every action can be interrupted at any time by pressing the cancellation key. When the programming is activated, the "warning" LED is on and the characters "Ep" appear in the bottom left corner of the display.

It is possible in the "programming function" to modify the different parameters. Using the arrow keys, select the required menu and confirm by using the "confirm" key. The value will now start to flash and allow the registration of a new value.

If the parameter is not a value, then the arrow keys allow you to select the language, the ratio and the curve. When all the values are programmed and confirmed, they will be placed in the system's memory.

Fore more information on RP600 or our other products, contact our sales team sales@mevoco.be



Mevoco spearheads a drive for the development of medium voltage components that excel in quality and safety. Mevoco's range of products includes load break switches, circuit breakers, voltage detectors, a relay, and an arc-killer. Among its innovations, Mevoco created the Arc-killer SV-25, a patented mechanism that dramatically improves safety in medium voltage cubicles. It maximizes not only operator safety, but it reduces material damage as well. The story lies at the heart of a vision for safer medium voltage components. Mevoco is located in Belgium, at the heart of an international transportation network. It ships products worldwide.



Mevoco nv

Industrielaan 33A • 9800 Deinze • Belgium

Tel. +32 (0)9 380 30 49 Internet: www.mevoco.be E-mail: info@mevoco.be

Our products



RV 44 Load break switch



RV 50 Load break switch



RV 53 Load break switch



RV 54 Load break switch (submersible)



HR-2 (Non-)integrated voltage detector



HR-3 Integrated voltage-detector



VA(S)-2(RP) Vacuum circuit breaker



RP600 Digital Protection Relay



SV-25 Arc-killer



SV-50 Arc-killer